Amend MOA



# JAFZA eSERVICES Amend MOA User's Manual

#### Copyright Information

Copyright © 2009 by Dubai Trade. All rights reserved This document and all associated attachments mentioned therein are the intellectual property of Dubai Trade. This document shall be used only by persons authorized by DUBAI TRADE, for the purpose of carrying out their obligations under a specific contract with DUBAI TRADE. Unauthorized copying, printing, disclosure to third party and transmission of this document to any other destination by any media will constitute an unlawful act, attracting appropriate legal actions.

#### Control Document Notification

This is a controlled document. Unauthorized access, copying, replication and usage for a purpose other than for which this is intended are prohibited. This document is being maintained on electronic media. Any hard copies of it are uncontrolled and may not be the latest version. Ascertain the latest version available with DUBAI TRADE.



## **DOCUMENT DETAILS**

### **Document Information**

Document Name	Amend MOA	
Project Name	JAFZA eService Manuals	
Business Unit	JAFZA	
Author(s)	DT Training Dept.	
Last Updated Date	15 <sup>th</sup> Aug, 2021	
Current Version	2.0	

# **Revision History**

Version	Date	Author	Designation	Description of change

# **Approval History**

Version	Date	Name	Designation	Comments

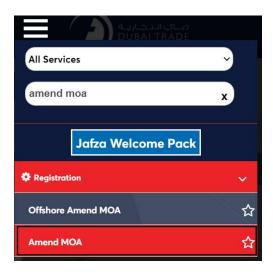
### Distribution

Version	Location

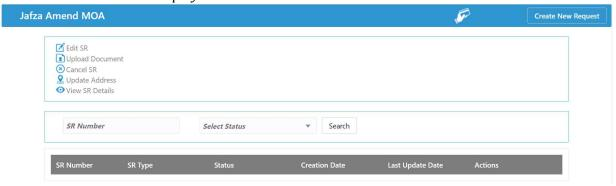
This service is to request for amendment of Company Memorandum and Article of Association.

### **Navigation:**

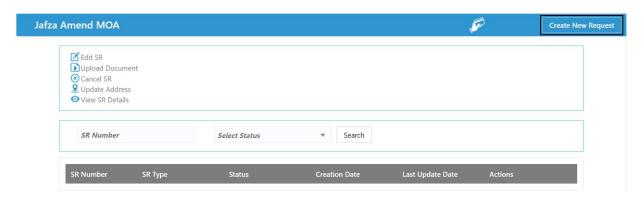
- 1. Login to **Dubai Trade**
- 2. Go to **Registration** from the menu on the left
- 3. Then Go to Amend MOA



The below screen will be displayed.

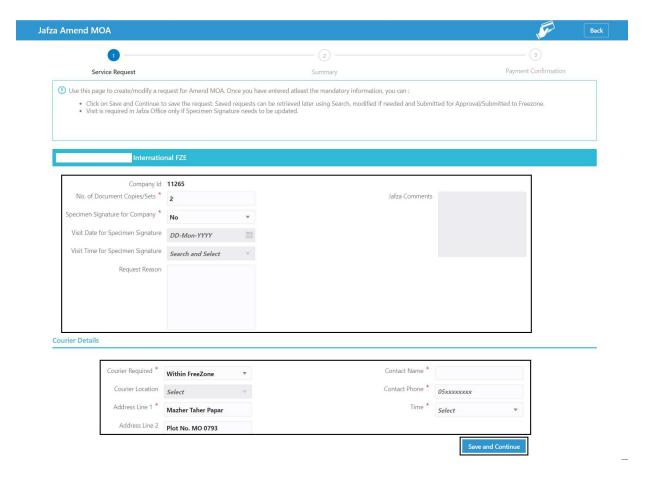


4. Click **Create New Request** 

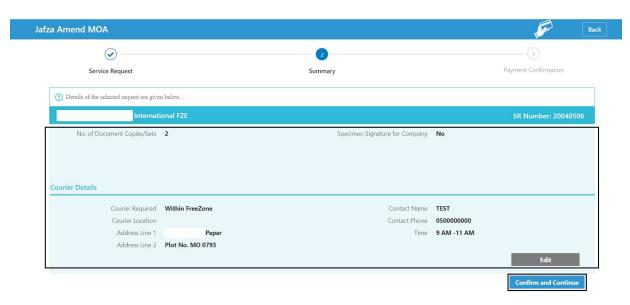


Amend MOA

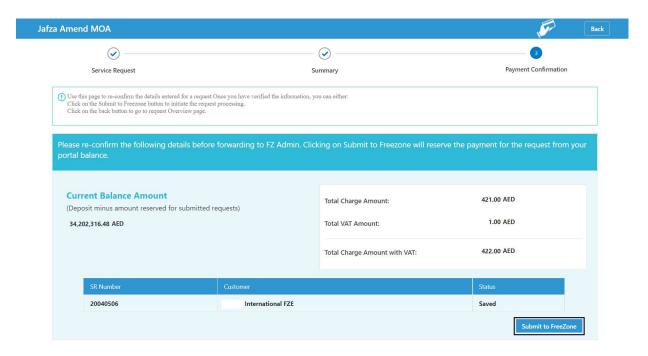
#### 5. Enter the details and click **Save and Continue**



6. Review the details and click Confirm and Continue



7. Click **Submit to FreeZone** 



The below confirmation will be displayed



Amend MOA 6

