

# DP World Berth Booking – Cancel User's Manual

#### Copyright Information

Copyright © 2009 by Dubai Trade. All rights reserved This document and all associated attachments mentioned therein are the intellectual property of Dubai Trade. This document shall be used only by persons authorized by DUBAI TRADE, for the purpose of carrying out their obligations under a specific contract with DUBAI TRADE. Unauthorized copying, printing, disclosure to third party and transmission of this document to any other destination by any media will constitute an unlawful act, attracting appropriate legal actions.

#### **Control Document Notification**

This is a controlled document. Unauthorized access, copying, <u>replication</u> and usage for a purpose other than for which this is intended are prohibited. ☐This document is being maintained on electronic media. Any hard copies of it are uncontrolled and may not be the latest version. Ascertain the latest version available with DUBALTRADE



## **DOCUMENT DETAILS**

## **Document Information**

Document Name	Berth Booking – Cancel
Project Name	Berth Booking – Cancel
Business Unit	DP World
Author(s)	DT Training Dept.
Last Updated Date	05 <sup>th</sup> May, 2019
Current Version	1.0

## **Revision History**

Version	Date	Author	Designation	Description of change

## **Approval History**

Version	Date	Name	Designation	Comments

### Distribution

Version	Location

This service enables Shipping Agents to cancel a centralized berth booking request for vessel(s) calling Port Jebel Ali and Port Rashid for both Container and General Cargo Operation(s) which has been created by them.

#### **Navigation:**

- 1. Login to **Dubai Trade**
- 2. Go to **Cancel** from the menu on the left
- 3. Then Go to **Berth Booking**

The below screen will be displayed



#### **Procedure:**

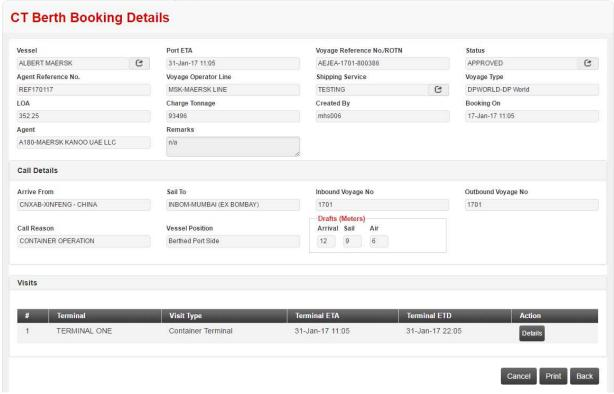
1. Select the Port from the drop down list



- 2. Customer Can search by the following: (Smart Search Enabled)
  - Rotation No.
  - Vessel Name
  - Booking Reference
- 3. Click on Go



The below screen will be displayed

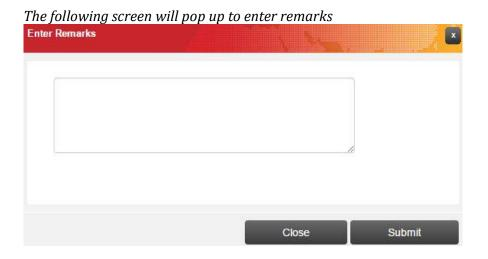


- 4. Click Back to go back to previous screen
- 5. *Click on* Print to print the booking



Page: 1/1

6. Click cancel the booking



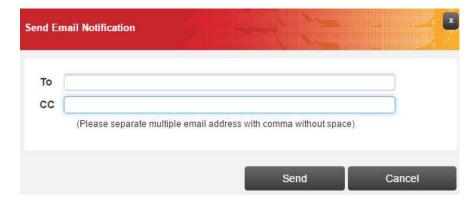
7. Then Click on "**Submit**" to submit the request **OR** "**Close**" to go back to the previous screen



The confirmation page will display

The commination page will display		
Berth Booking has been submitted successfully for to approval from DP World.	or cancellation.Cancellation is subject	قيوالطايين وينااعه © DP WORLD
Rotation No	: AEJEA-1701-800386 : 800386 : ALBERT MAERSK	
		Notify Print

Click on Notify to send an email



Click on Print to print the booking

